

Pellet Burning
Stove & Insert





Features



Optional hopper extension increases pellet capacity to 100 lbs to reduce re-fueling periods



Seamless heat exchange tubes for maximum performance



High grade, 304 stainless steel burn pot with engineered air induction ports for optimum burn efficiency



Decorative trivets, available in 3 distinct finishes (painted black included with unit)



Convenient ash pan door and extra large ash pan provides minimal maintenance and clean removal of ashes (NPS40)



NPS40 & NPI40 Pellet Stove & Insert - Heating 2,000 Sq. Ft.

Powerful pellet heating performance.

A renewable energy source, environmentally friendly, economical, convenient... these are just some of the reasons a Napoleon® pellet stove or insert is the perfect solution to heat your home. The freestanding stove conveniently provides zone heating furnace performance while the insert easily converts your existing, drafty, masonry fireplace into an efficient, reliable heating source. Each model gives you uncompromising pellet performance year after year with the comfort of knowing you have selected a product made from true craftsmanship with advanced technological innovations.

- Full BTU range from 8,000 to 43,000 (may vary depending on pellet quality)
- EPA exempt
- · Convenient top, front pellet loading for easy fueling
- Automatic ignitor
- Stove hopper pellet capacity is 55 lbs; insert hopper pellet capacity is 45 lbs (both are capable of handling a full bag of pellets eliminating partial bags left open)
- Variable speed auger and variable speed blower provide maximum comfort and control
- Heavy-duty, 1/8" thick, seamless heat exchange tubes radiate heat into the room for maximum efficiency
 even after the stove is shut down
- The high velocity, strategically positioned burn pot features aerodynamic pellet distribution creating full, active YELLOW DANCING FLAMES®
- Four stage FAILSAFE™ system for your peace of mind, featuring an automatic blower over-ride switch, high temperature limit switch, low air pressure switch and power failure safety shut down
- Easy push open access control panel
- Hinged door for convenient access to combustion chamber for routine maintenance... no tools required!
- Handy burn pot removal tool/rake
- Built-in heat exchange cleaner rod maintains cleanliness and efficiency of heat exchange tubes
- Extra large capacity ash pan for convenient, easy ash removal & maintenance (NPS40 model only)
- Zone heating home furnace performance
- · Clean glass air wash system
- · Optional doors and decorative trivets available in painted black, 24 karat gold plated or satin chrome plated finish
- Optional decorative PHAZER® ceramic log set
- Optional hopper extension allows longer burn times without refilling providing a total loading capacity of 100 lbs
- Optional outside air kit with through the wall vent
- President's Limited Lifetime Warranty

Model	BTU Heat Output*	Hopper Capacity	Area Heated (sq. ft.)	Burn Rate* (Ibs/hr)	Burn Time* (low burn)	Flue Diameter	Electrical Rating	Mobile Home Approved	Blower Kit Available
NPS40	8,000 - 43,000	55 lbs	Up To 2,000	1-5	55 hours	3″	115 Volts 3.6 Amps, 60Hz	Yes	Included
NP140	8,000 - 43,000	55 lbs	Up To 2,000	1-5	45 hours	3″	115 Volts 3.6 Amps, 60Hz	Yes	Included

NPS40 Clearances

(must be installed on a non-combustible floor protector extending 6" in front and both sides)


Corner	Rear	Sides	
2"	3"	6"	

NPI40 minimum fireplace opening

Width	Depth	Height
23"	15″	21"

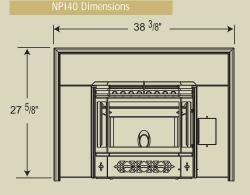


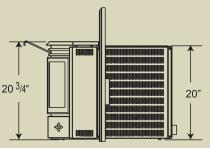


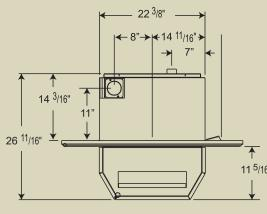


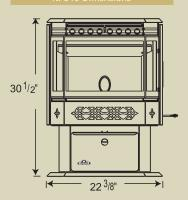
www.napoleonfireplaces.com

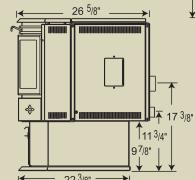
Dimensions











Experience Napoleon's impressive product selection online



Please visit our website for more information on our complete line of wood, gas, oil and electric fireplaces, stoves and inserts as well as the Napoleon® Waterfall Collection. Click "Where to Buy" to find the dealer nearest you.

We also have a complete line of outdoor living products including an outdoor gas fireplace, patio heaters, an outdoor gas firepit and gourmet gas grills.

Other Napoleon® Products



















Products

High Efficiency Gas Stoves

Fireplaces

Tested to ASTM E 1509, UL 1482, ULCS627. This heater is EPA exempt from phase II requirements, but has been tested for emissions using EPA test methods by Warnock Hersey. Consult your owner's manual for complete installation instructions and check all local and national building codes. All specifications and designs are subject to change without notice to allow for on-going product improvement. Images may not be exactly as shown. Patent U.S. 5,307,801, 5.303,693, 75054, 417497 - Can. 2.073.411, 2.082.915, 74589 © Wolf Steel Ltd. Napoleon® is a registered trademark of Wolf Steel Ltd.









- 24 Napoleon Road, Barrie, Ontario, Canada L4M 4Y8
- 7200 Trans Canada Highway, Montreal, Quebec, Canada H4T 1A3











